Barack Obama Elementary School Grade 2 Holiday Packet

Ms. Acosta, Ms. Edwards, Ms. Palacios, Ms. Shagi, and Ms. Winkler



Student's Name:	
Parent Signature: _	

Due: Monday January 3, 2022

Name:

Frosty the Snowman


Read the passage 3 times and fill in a shape each time.

Frosty the Snowman is a jolly, happy soul. He has two eyes made of coal and a button nose. The kids made Frosty out of snow. When they put his top hat on, he comes to life! Frosty likes to dance around with his friends.



Complete the Activity

Highlight 4 verbs and write them below.



Answer the Questions

Read the questions and answer them using complete sentences.

I. What are Frosty's eyes made out of?

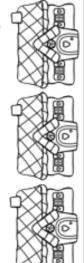
2. What does Frosty like to do?

TO THE PARTY AND THE

Name:....

✓ Our Gingerbread House Read the passage 3 times and fill in a shape each time.

and roof. They use lots of icing graham crackers for the walls Elijah and his dad are making a to make them stick together. gingerbread house. They use Elijah loves to decorate the house with candy!



Date:

Make a Connection

Draw a picture to show your connection to the story



Answer the Question

Read the questions and check off the correct answers

- I. Elijah uses graham __
- O cookies O crackers O candy
- 2. Elijah loves to decorate with
- O icing O candy

O toys

Order the Events

Draw or write 3 events from the story in order.





Name

Light the Menorah

Read the passage 3 times and fill in a shape each time.

Josiah and his family are
Jewish. They celebrate an 8day festival of lights called
Hanukkah. They light a candle
each day. The menorah holds
the 8 candles. Josiah gets
money to give to others.

Date:

Make a Connection

Draw a picture to show your connection to the story



Answer the Question

Read the questions and check off the correct answers

I. Josiah lights a candle each O week O day

O month

O week (2. Josiah gives _

O gifts

, bood **()**

Omoney

to others.

Order the Events

Draw or write 3 events from the story in order.



M

Name	Narralive Writing			
Write a personal narrative story about your best winter break ever! Describe what happened in sequence and use details to describe actions, thoughts, and feelings.	Checklist Recount the events. Include details. Use temporal words. Conclude.			
₩ Illustration				
☆Tille				
©2015 Tandi Churchill	like-Size Teaching			

Name	Opinion Writing			
Dec 28th is Pledge of Allegiance Day. What do the words in the pledge mean to you? Give reasons for your opinion and use linking words (also, another, and, but, for example, because) to connect ideas.	☐ Introduce the topic. ☐ State an opinion. ☐ Give reasons. ☐ Conclude.			
☆ Illustration				
ÜTille_				

©2015 Tandi Churchill

Rile-Size Teaching

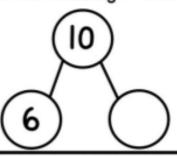
Name _____

Module 1

end of module review

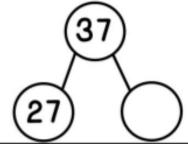
Follow the directions in each box.

Fill in the missing PART.

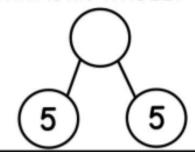


What is the WHOLE?

Fill in the missing PART.



What is the WHOLE?



70 5

Solve.

$$4 + = 10$$

$$7 + = 10$$

$$10 - 6 =$$

$$2 + _{--} = 10$$

$$5 + = 10$$

$$10 - 7 =$$

$$3 + = 10$$

$$10 - 5 =$$

Classy Gal Creations © 2020

иаtн is

COOI!

Name _____

Module 1

end of module review

Follow the directions in each box.

Make a ten to add.

Make a ten to add.

Take out a ten to subtract.

Take out a ten to subtract.

Write a number sentence and statement to answer the question below. Add a math drawing to show your work.

Emily had 15 hair bows. She gave her sister 5 hair bows. How many hair bows does Emily have now?




Name_

Module 1:

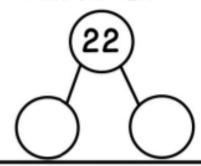
end of module review

Follow the directions in each box.

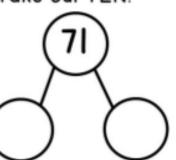
Take out TEN.



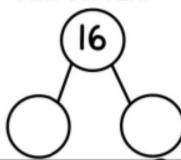
Take out TEN.



Take out TEN.



Take out TEN.



Solve.

$$22 = +2$$


$$20 + 9 = _{--}$$
 $63 = _{--} + 3$

$$63 = \underline{\hspace{1cm}} + 3$$

$$80 + 7 = \underline{\hspace{1cm}} 85 = \underline{\hspace{1cm}} + 5$$

$$85 = +5$$

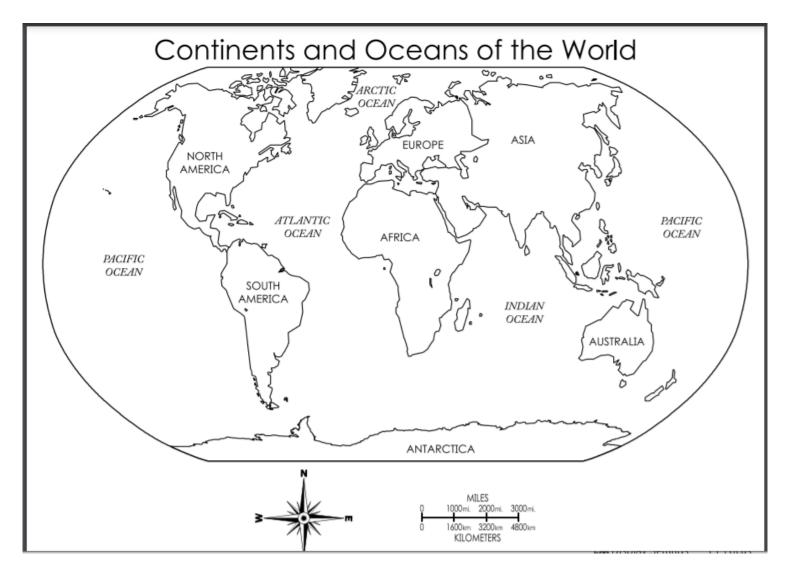
$$60 + 5 = \underline{\hspace{1cm}} 36 = \underline{\hspace{1cm}} + 6$$



Name _____ Module 2 ENd Of MOdule Review

Follow the directions in each box

	Follow the directions in each box.			
Use a centimeter ruler to find the length of the crayon and pencil.				
a. How long is the crayon? centimeters				
b. How long is the pencil? centimeters				
c. Which item is longer? Circle one. pencil crayon				
d. How much longer? centimeters				
Compare the length of the ribbons.				
Ribbon A	20 cm			
Ribbon B	I4 cm			
Ribbon C	30 cm			
a. How much longer is Ribbon A than Ribbon B?				
b. Ribbons A and C are cm combined.				
c. Which ribbon is the shortest?				
d. How long is ribbon C?				
Classy Gal Creations © 2020				



Color the Continents!

North America: Green South America: Red

Europe: Pink Africa: Yellow Asia: Orange Australia: Purple

1) Which continent is the biggest?

2) Which continent is the smallest?

3) Which continent is South of North America? (Think: which continent is below North America?)



Solid, liquid, gas

Grade 2 Science Worksheet




Solids keep their shape.

Liquids take the shape of their container.

Gases spread out to fill the space they are in.

Write each item in the correct column. Then write your own example of each.



solid	<u>liquid</u>	gas